COSMOS

30 FREE ESSENTIAL BUSINESS REPORTS YOU NEED

eBook











HOW TO USE THIS EBOOK

This eBook provides a comprehensive overview of 30 fundamental pre-built reports for Microsoft Dynamics 365 Business Central that you instantly access with Cosmos Data Technologies. As the first cloud reporting and analytics solution for Business Central, Cosmos reports are designed to be lightning-fast, secure, agile, and built for everyday users.

The pre-built reports included in this eBook are sorted into sections based on the business functions they serve.

You can scroll through the whole list at your own pace, or you can skip to a particular section.

You can click on:

- Any section title in the table of contents.
- A specific report on the first page of a section.
- Any section title at the top of the page.
- Specific report thumbnails at the bottom of the page.

Want to see these Cosmos reports come to life?

BOOK A DISCOVERY CALL





- 4 ACCOUNTS PAYABLE/ ACCOUNTS RECEIVABLE
- **9** FINANCE
- **14** SALES
- **19** INVENTORY
- 23 PURCHASING



ACCOUNTS PAYABLE/ ACCOUNTS RECEIVABLE

These 8 AP/AR reports cover all the necessary functions you need to track for all business assets and expenditures, historical and current.

Accounts Payable Detail by Company (Current)

Accounts Payable Detail by Company (Historical)

Accounts Payable Summary by Company (Current)

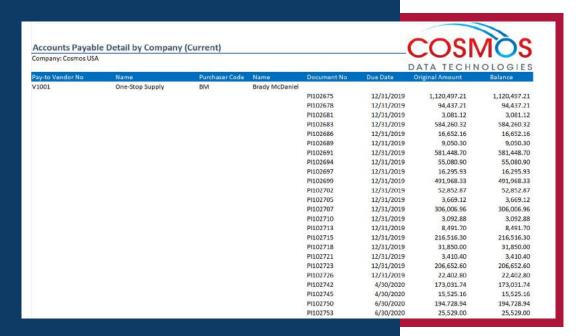
Accounts Payable Summary by Company (Historical)

Accounts Receivable Detail by Company (Current)

Accounts Receivable Detail by Company (Historical)

Accounts Receivable Summary by Company (Current)

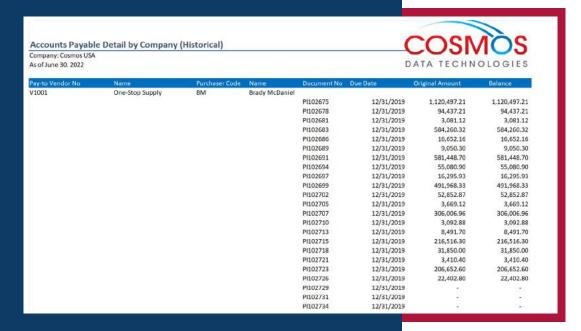
Accounts Receivable Summary by Company (Historical)



ACCOUNTS PAYABLE DETAIL BY COMPANY (CURRENT)

CATEGORY: PAYABLES

DESCRIPTION: Shows all outstanding purchase documents based on when the report is run. All documents are grouped by vendor, and data for each Business Central company is displayed across sheets in the workbook.



ACCOUNTS PAYABLE DETAIL BY COMPANY (HISTORICAL)

CATEGORY: PAYABLES

DESCRIPTION: Shows all outstanding purchase documents based on date filters set by the user. All documents are grouped by vendor, and data for each Business Central company is displayed across sheets in the workbook.



ACCOUNTS PAYABLE SUMMARY BY COMPANY (CURRENT)

CATEGORY: PAYABLES

DESCRIPTION: Shows all outstanding balances by vendor based on when the report is run. Data for each Business Central company is displayed across sheets in the workbook.

Accounts Receivable Detail by Company (Current) Company: Cosmos USA SC100752 7/15/2021 (188.28) (188.28)SC100756 12/17/2021 (138.77)(138.77)SC100759 4/7/2022 (233.79) (233.79)SC100761 5/14/2022 (243.11) (243.11) (243.83) SC100770 5/10/2018 (243.83) SC100771 5/20/2018 (246.52) (246.52) (177.93) (177.93) SC100774 8/11/2018 20,883.71 SI106369 1/6/2020 20.883.71 2/14/2019 14,719.46 12,674.68 12,674.68 SI111588 10/1/2019 13,476.46 13,476.46 SI111596 1/15/2020 16,079.52 16,079.52 SI111597 1/21/2020 16.764.78 16,764.78 SI111598 2/1/2020 15.308.98 15.308.98 14.255,78 14.255.78 SI111605 4/21/2020 51111608 5/12/2020 15,110.95 15,110.95 15,739.46 15,739.46 6/14/2020 \$1111610 SI111611 6/16/2020 16,078.43 15,078.43 16,274.87 16,274.87 8/9/2020 8/17/2020 15,938.58 15,938.58 \$1111621 10/6/2020 13,874.49 13,874.49 SI111629 1/8/2021 17.610.43 17.610.43 51111634 4/1/2021 16 295 66 16 295 66 15 575 75 15 575 75 \$1111636 4/6/2021 16,842.58 SI111639 5/13/2021 16,842.58 18,760.94 SI111644 7/4/2021 18,760.94

ACCOUNTS PAYABLE SUMMARY BY COMPANY (HISTORICAL)

CATEGORY: PAYABLES

DESCRIPTION: Shows all outstanding balances by vendor based on date filters set by the user. Data for each Business Central company is displayed across sheets in the workbook.

ACCOUNTS RECEIVABLE DETAIL BY COMPANY (CURRENT)

CATEGORY: RECEIVABLES

DESCRIPTION: Shows all outstanding sales documents based on when the report is run. All documents are grouped by customer, and data for each Business Central company is displayed across sheets in the workbook.



ACCOUNTS RECEIVABLE DETAIL BY COMPANY (HISTORICAL)

CATEGORY: RECEIVABLES

DESCRIPTION: Shows all outstanding sales documents based on date filters set by the user. All documents are grouped by customer, and data for each Business Central company is displayed across sheets in the workbook.



ACCOUNTS RECEIVABLE SUMMARY BY COMPANY (CURRENT)

CATEGORY: RECEIVABLES

DESCRIPTION: Shows all outstanding balances by customer based on when the report is run. Data for each Business Central company is displayed across sheets in the workbook.



ACCOUNTS RECEIVABLE SUMMARY BY COMPANY (HISTORICAL)

CATEGORY: RECEIVABLES

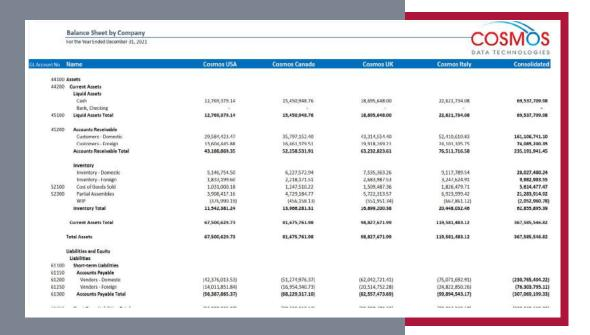
DESCRIPTION: Shows all outstanding balances by customer based on date filters set by the user. Data for each Business Central company is displayed across sheets in the workbook.



FINANCE

These 6 finance reports cover all the relevant ledgers, statements, balances, and transaction details you need to track regularly.

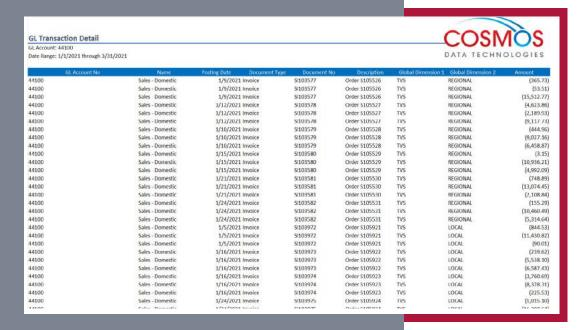
Balance Sheet by Company	GL Transaction Detail	Income Statement by Company	Income Statement by Global Dimension
	Income Statement by Month	Trial Balance	



BALANCE SHEET BY COMPANY

CATEGORY: FINANCE

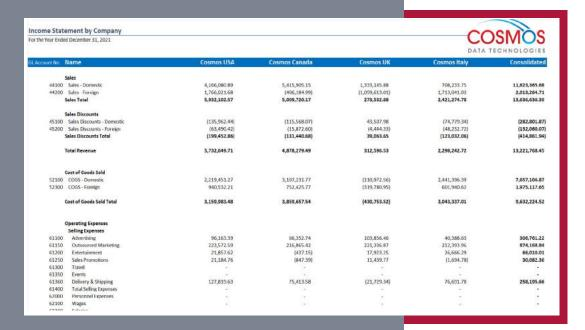
DESCRIPTION: Shows all account categories associated with Balance Sheet accounts and groups each related account underneath the Account Category. Data for each Business Central company is displayed across columns in the workbook, with the ending balance for each account and company shown.



GL TRANSACTION DETAIL

CATEGORY: FINANCE

DESCRIPTION: Shows all transactions included in the range of GL accounts and the date range that the user selects. Includes transaction details such as the number and name of the GL account, posting date of the transaction, the Global Dimensions associated with the transaction, and the amount, among other details.



INCOME STATEMENT BY COMPANY

CATEGORY: FINANCE


DESCRIPTION: Shows all account categories associated with the Income Statement and groups each related account underneath the Account Category. Data for each Business Central company is displayed across columns in the workbook, with the net change for each account and company shown.

Income Statement by Global Dimension For the Year Ended December 31, 2021 4,624,349.79 1,479,791.93 11,507,965.24 4,603,519.38 44200 Sales Foreign 1,713,041.03 (458,989.03) (868,882.67) 2,004,258.00 2,389,427.33 Sales Total 5.932.102.57 4.144.530.35 610,909,27 2,804,562,14 13,897,392,57 Sales Discountr (122,366,20) (130.591.92) 51,774,50 (77,770,52) (278,954,14) 45100 Sales Discounts - Domestic (53,331.95) (14,602.80) (49,700.30) (122,434.92) 45200 Sales Discounts - Foreign (4,799.88) (199,452.86) (145,194.72) 46,974.62 (127,470.81) (401,389.06) 5,732,649.71 3,999,335.63 657,883.89 2,677,091.33 13,496,003,51 Cost of Goods Sold 52100 COGS - Domestic 2,175,062.24 2,889,725.55 (129,837.90) 2,856,433.78 7,791,383.67 52300 COGS - Foreign 827 668 35 744 901 51 1255 824 763 607 960 02 1.924.705.12 Cost of Goods Sold Total 3,159,983.48 3,634,627.06 (385,662.66) 3,464,393.80 9,716,083.80 Operating Expense Selling Expenses 78,853.98 282,297.26 53,082.19 113,203.55 37,157.54 61100 Advertising 61150 192,272.43 242,889.27 199,203.18 197,526.39 831,891.27 61200 Entertainment 18 578 97 (402.18) 20,432.50 31,999.55 70,608.85 61250 Sales Promotions 19,489.98 (855.86) 9,609.41 (1,915.10) 26,328.42 61300 61350 Events 118,872.26 80,692.53 (18,904.52) 67,488.77 248,149.03 Delivery & Shipping 61360 **Total Selling Expenses** 62000 Personnel Expenses 62100 Wages

INCOME STATEMENT BY GLOBAL DIMENSION

CATEGORY: FINANCE

DESCRIPTION: Shows all account categories associated with the Income Statement and groups each related account underneath the Account Category. Data for each Global Dimension 1 code is displayed across columns in the workbook, with the net change for each account and Global Dimension 1 code shown.



INCOME STATEMENT BY MONTH

CATEGORY: FINANCE

DESCRIPTION: Shows all account categories associated with the Income Statement and groups each related account underneath the Account Category. Data for each month in the user-defined date range is displayed across columns in the workbook, with the net change for each account and month shown.

rial Balance				COCIANOC
or the Month Ended Dec	cember 31, 2021			COSIVIOS
				DATA TECHNOLOGIES
ccount No	Name	Category	Subcategory	Balance
	10000 Assets	Assets		
	11000 Current Assets	Assets		
	11100 Liquid Assets	Assets		
	11200 Cash	Assets	Cash	12,769,379.14
	11400 Bank, Checking	Assets	Cash	
	11700 Liquid Assets Total	Assets		· ·
	13000 Accounts Receivable	Assets		
	13100 Customers - Domestic	Assets	Accounts Receivable	29,584,423.47
	13200 Customers - Foreign	Assets	Accounts Receivable	13,604,445.88
	13400 Accounts Receivable Total	Assets		2 K .
	14000 Inventory	Assets		2
	14100 Inventory - Domestic	Assets	Inventory	5,146,754.50
	14200 Inventory - Foreign	Assets	Inventory	1,833,199.60
	14300 Cost of Goods Sold	Assets	Inventory	1,031,000.18
	14360 Partial Assemblies	Assets	Inventory	3,908,417.16
	14400 WIP	Assets	Inventory	(376,990.19)
	14500 Inventory Total	Assets		E
	15950 Current Assets Total	Assets		
	19950 Total Assets	Assets		
	20000 Liabilities and Equity	Liabilities		
	21000 Liabilities	Liabilities		
	22000 Short-term Liabilities	Liabilities		(3)
	22200 Accounts Payable	Liabilities		¥
	22300 Vendors - Domestic	Liabilities	Current Liabilities	(42,376,013.53)
	22400 Vendors - Foreign	Liabilities	Current Liabilities	(14,011,851.84)
	22500 Accounts Payable Total	Liabilities		
	24500 Short Term Liabilities Total	Liabilities		*

TRIAL BALANCE

CATEGORY: FINANCE

DESCRIPTION: Shows a list of all posting accounts from the general ledger along with the name, Account Category, and Account Subcategory for each account. The user is shown the balance for each account based on the date filter specified by the user when running the report.

GET LIGHTNING-FAST CLOUD REPORTING AND ANALYTICS FOR BUSINESS CENTRAL

Cosmos is the first true cloud reporting, analytics, and data management system built for Business Central. It provides instant access to the insights, trends, and visualizations you need, NOW - without the \$\$\$\$ investment in additional hardware and knowledge of complex data structures.

Did you know that Cosmos reports run an average of **48x faster** than other Excel-based reporting solutions? See for yourself by booking a discovery call and tailored demo below.

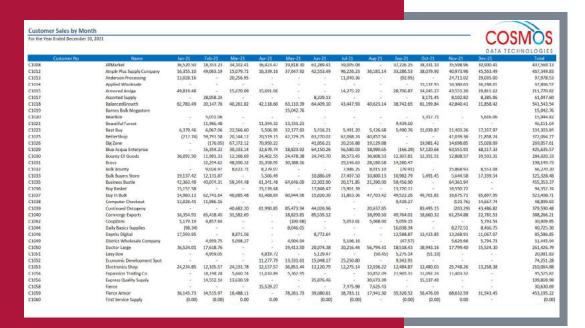
BOOK A DISCOVERY CALL



SALES

These 8 reports give you excellent insight into your sales cycle, so you can optimize and customize your sales processes based on exact sales results.

Customer Sales by Month	Customer Sales by Year	Customer Sales Comparison	Monthly Sales by Salesperson
Open Sales Order Summary	Quarterly Sales by Salesperson	Sales By Salesperson Summary	Item Sales Comparison



Customer Sales by Year or the Period of 2018 through:	COS	SMOS							
Customer No	Name	Gity	State	Country	2018	2019	2020	2021	CHNOLOGIE: Total
1008	AllMarket	South Shayleetown	NE	United States	183,962,24	216,963.35	237,739.06	407.569.13	1,046,233.7
012	Ample Mus Supply Company	Corobury	MS	United States	366,413.96	132,345.94	261,593.23	467,349.83	1,227,702.5
013	Anderson Processing	Lake Frederik	HI	United States	81,991.31	57,736.26	86,445.90	97,978.53	324,152.0
114	Applied Wholesale	New Gilbort	wv	United States	150,018.35	72,768.68	86,226.73	67,806.57	376,820.
015	Armored Amiga	Kilbackside	SK	Canada	371,794.16	186,157.39	138,407.09	211,770.82	908,129.
017	Assorted Supply	Port Katarina	CA	United States	48,984,21	113,839.87	52,386.61	61.047.60	276,258.
118	BalancedGrowth	South Oral	OR	United States	444,689,24	150.863.67	255,297.10	541.543.54	1.392.393
19	Barnes Bulk Megastore	Maybellbornugh	ND	United States	29,957,37	57,397.90	24,020.71	15,042.76	126,418
120	Bevir Box	South Alexandreatown	OC.	Camada	82,975.58	51,459.93	30,789.65	15,944.82	181,169
021	Beautiful Forest	Schambergerbury	AB	Canada	50,523,21	42,675.25	39,236.89	46,151.64	178,586.
023	Best Buy	East Laurymfort	BC .	Canada	168,141,05	164,243.71	127,496.64	134,303.84	594,185.
025	BetterShop	Adrienfurt	IL.	United States	395,430,82	317,230.27	512,061.93	372,064.77	1,596,787
026	Big Zone	North Ahmadburgh	ID	United States	314,878.78	152,573.37	267,677.80	269,057.61	1,004,187.
029	Blue Acqua Enterprise	Lake Jodyton	QC	Canada	292,771,02	144,947.50	260,393.20	425,635,57	1,123,747.
030	Bounty Of Goods	Lake Sophie	AK	United States	420,432.80	300,525.08	302,453.14	284,020.33	1,307,431
031	Brave	Port Lynn	NH	United States	246,161.97	291,626.57	371,707.31	198,149.73	1,107,645.
132	Bulk Bounty	Enidbury	QC	Canada	72,811,74	71,870.90	123,728.78	66,270.20	334,681.
133	Bulk Buyers Store	North Jaionland	QC	Canada	156,704.21	140,147.24	166,324.47	125,328.48	588,504.
035	Business Bustle	East Simone	IL .	United States	269,910.53	311,544.45	336,372.19	455,353.37	1,373,180.5
036	Buy Basket	North Emelia	TN	United States	127,246.54	106,943.11	72,908.66	94,352.74	401,451.6
157	Buy in Bulk	Bernierhaven	9ND	United States	744,042.84	437,967.71	470,244.47	523,408.71	2,175,658.
038	Computer Checkout	East Mariameside	1A	United States	57,711.46	37,138.57	56,978.05	48,999.83	200,827.
039	Continued Ontogeny	South Felton	SD	United States	414,107.91	377,909.37	395,651.42	379,590.48	1,567,259.
040	Connverge Exports	Kulasmouth	SK	Canada	471,193.28	78,524.68	229,608.46	388,266.21	1,167,592
041	Costco	North Owenburgh	AK	United States	4	111.962.67	43,307.93		155,270.6
142	CoupZons	East Avis	TN	United States	58,733.02	76,951.80	29,448.60	30,909.85	196,043.
44	Daily Basics Supplies	Danielshire	AB	Canada	137,511.18	85,635.81	42,174.62	40,725.30	306,046.5
46	Depths Digital	West Narciso	NY	United States	177,487.65	103,820.40	106,942.22	85,586.85	473,837.
49	District Wholesale Company	Lake Susanna	NH	United States	123,142.31	38,582.78	45,320.64	31,445.94	238,491.
150	Doctor Large	Schummchester	WI	United States	473,627.03	282,625.20	301,342.77	261,426.79	1,319,021.
051	tasy Box	New Haileeland	MU	United States	56,784.71	26,393.78	53,617.22	20,081.83	156,877.
052	Economic Development Spot	Mitchelland	CA	United States	64,890.65	41,882.51	83,424.50	74,251.28	264,448
053	Electronics Shop	Mosesside	NE	United States	344,587.58	355,360.40	343,268.02	210,064.88	1,253,280

CUSTOMER SALES BY MONTH

CATEGORY: SALES

DESCRIPTION: Shows all customers that have had sales for the year that the user selects, along with months going across columns. The user is shown the total sales for each customer for each month in the body of the report.

CUSTOMER SALES BY YEAR

CATEGORY: SALES

527,254.74

DESCRIPTION: Shows all customers that have had sales for the year range that the user selects, along with years going across columns. The user is shown the total sales for each customer for each year in the body of the report.

Customer Sales Com	parison						0001	20
For the Period of 2021 vs. 20	220						COSIVI DATA TECHNO	OS LOGIES
Customer No	Name	City	State	Country Code	2020	2021	Change Cha	inge %
C1008	AllMarket	South Shayleetown	NE	United States	237,739.06	407,569.13	169,830.07	71%
C1012	Ample Plus Supply Company	Corabury	MS	United States	261,593.73	467,349.83	205,756.60	79%
C1013	Anderson Processing	Lake Frederik	HL	United States	86,445.90	97,978.53	11,532.63	13%
C1014	Applied Wholesale	New Gibert	wv	United States	86,226.73	67,806.57	(18,420.16)	-21%
1015	Armored Amiga	Kilbackside	SK	Canada	138,407.09	211,770.82	73,363.73	53%
1017	Assorted Supply	Port Katarina	CA	United States	52,386.61	61,047.60	8,660.99	17%
1018	BalancedGrowth	South Oral	OR	United States	255,297.10	541,543.54	286,246.44	112%
1019	Barnes Bulk Megastore	Maybellborough	ND	United States	24,020.71	15,042.76	(8,977.95)	-37%
1020	BearBox	South Alexandreatown	QC	Canada	30,789.65	15,944.82	(14,844.83)	-48%
1021	Beautiful Forest	Schambergerbury	AB	Canada	39,236.89	46,151.64	6,914.75	18%
1023	Best Buy	East Laurynfort	BC	Canada	127,496.64	134,303.84	6,807.20	5%
1025	BetterShop	Adrianfurt	11	United States	512,061.93	372,064.77	(139,997.16)	-27%
1026	Big Zone	North Ahmadburgh	ID	United States	267,677.80	269,057,61	1,379.81	1%
1029	Blue Acqua Enterprise	Lake Jodyton	QC.	Canada	260,393.20	425,635.57	165,242.37	63%
1030	Bounty Of Goods	Lake Sophie	AK	United States	302,453.14	284,020.33	(18,432.82)	-6%
1031	Brave	Port Lynn	NH	United States	371,707.31	198,149.73	(173,557.58)	-47%
1032	Bulk Bounty	Enidbury	qc	Canada	123,728.78	66,270.20	(57,458.58)	-46%
1033	Bulk Buyers Store	North Jalonland	qc	Canada	166,324.47	125,328.48	(40,995.99)	-25%
1035	Business Bustle	East Simone	11.	United States	336,372.19	455,353.37	118,981.19	35%
1036	Huy Hasket	North Emelia	IN	United States	72,908.66	94,352.74	21,444.08	79%
1037	Buy In Bulk	Bernierhaven	ND	United States	470,244.47	523,408,71	53.164.24	1196
1038	Computer Checkout	East Marianeside	LA	United States	56,978.06	48,999.83	(7.978.23)	-14%
1039	Continued Ontogeny	South Felton	SD	United States	395.651.42	379.590.48	(16.060.94)	-4%
1040	Cornverge Exports	Kulasmouth	SK	Canada	229,608.46	388,266.21	158,657,75	69%
1041	Costro	North Owenburgh	AK	United States	43,307.93		(43,307.93)	100%
1042	CoupZons	East Avis	TN	United States	29,448.69	30,909.85	1.461.16	5%
1044	Daily Basics Supplies	Danielshire	AB	Canada	42,174.62	40,725.30	(1,449,31)	-3%
1046	Depths Digital	West Narciso	NY	United States	106,942.22	85,586.85	(21,355.37)	-20%
1049	District Wholesale Company	Lake Susanna	NH	United States	45,320.64	31,445.94	(13,874.70)	-31%
1050	Doctor Large	Schummchester	WI	United States	301,342.77	261,426.79	(39,915.99)	-13%
1051	Fasy Box	New Haileeland	MID	United States	53,617.22	20,081.83	(33,535,38)	-6.3%
1052	Economic Development Spot	Mitchelland	CA	United States	83,424.50	74,251.28	(9,173.22)	-11%
1053	Dectronics Shop	Mosesside	NE	United States	343,268.02	210,064,88	(133,203,13)	-39%
1054	Expansion Trading Co	Alexanechester	SK	Canada	160.568.70	95.525.82	(65.042.88)	-41%

CUSTOMER SALES COMPARISON

CATEGORY: SALES

DESCRIPTION: Shows all customers that have had sales for the year range that the user selects. Also included are the preceding year's sales numbers and a year-over-year change in both amount and percent.

Income Statement by Global Dimension For the Year Ended December 31, 2021 DATA TECHNOLOGIES 4,624,349.79 1,479,791.93 11,507,965.24 1,713,041.03 (458,989.03) (868,882.67) 2,004,258.00 2,804,562.14 2,389,427.33 4,144,530,35 Sales Total 5.932.102.57 610,909,27 13,897,392,57 Sales Discounts (122,366,20) (130,591.92) 51,774,50 (77,770,52) (278,954,14) 45100 Sales Discounts - Domestic (14,602.80) (4,799.88) (49,700.30) (122,434.92) 45200 Sales Discounts - Foreign (199,452.86) 46,974.62 (127,470.81) (401,389.06) 5,732,649.71 3,999,335.63 657,883.89 2,677,091.33 13,496,003.51 Cost of Goods Sold 52100 COGS - Domestic 2,175,062.24 2,889,725.55 (129,837.90) 2,856,433.78 7,791,383.67 52300 COGS - Foreign 827 668 35 744 901 51 1255 824 763 607 960 02 1.924,705.12 Cost of Goods Sold Total 3,159,983.48 3,634,627.06 (385,662.66) 3,464,393.80 9,716,083.80 Operating Expense Selling Expenses 78,853.98 53,082.19 113,203.55 282,297.26 61100 37,157.54 Advertising 61150 192,272.43 242,889.27 199,203.18 197,526.39 831,891.27 61200 Entertainment 18 578 97 (402.18) 20,432.50 31,999.55 70,608.85 61250 Sales Promotions 19,489.98 (855.86) 9,609.41 (1,915.10) 26,328.42 61300 61350 Events 118,872.26 80,692.53 (18,904.52) 67,488.77 248,149.03 61360 Delivery & Shipping Total Selling Expenses 62000 Personnel Expenses 62100 Wages

MONTHLY SALES BY SALESPERSON

CATEGORY: SALES

DESCRIPTION: Shows each salesperson that had sales in the date range the user specifies along with all customers associated with each salesperson during the date range. The user is shown months going across columns along with the sales for each customer for each month in the body of the report.



OPEN SALES ORDER SUMMARY

CATEGORY: SALES

DESCRIPTION: Shows all outstanding sales orders grouped by salesperson. For each order the user is shown the order number, customer, number of lines, original order amount, and the outstanding order amount.

Quarterly Sales by Salesperson or the Quarter Ended June 30, 2022									COS	MAC
or the Quarter Ended June 30, 2022									COS	IVIOS
PARTICULAR PROPERTY.						- Annual -	- Company			HNOLOGIES
alesperson Code	Name	Customer No	Name	City	State	Country	01 7077	02 2077	Q3 7027	2022 Intal
н	Antone Hayes	192151000	Application appropriately and	100000000000000000000000000000000000000	3672	Order of Section 1	0.0040000000000000000000000000000000000		Cardon Day 1000 V	\$1000000000
		C1137	The Fast Maturation	Gradymouth	BC	Canada	20,324.31		21,136.44	41,460.7
		C1097	Prima Sustenance Wholesale	East Lucieside	NM	United States	82,424.30	43,790.41	23,273.98	149,488.6
		C1035	Business Bustle	East Simone	II.	United States	22,130.08	42,863.31	68,395.95	133,389.3
		C1104	Richbay Company	Pinkieton	TX	United States	42,227.49	87,116.38	89,293.79	218,637.6
		C1145	The Yellow Barnes	Abrahamburgh	IA	United States	63,695.47	20,852.62	114,943.04	199,491.1
		C1130	Technology & Science Co. Ltd.	Labadiehaven	MN	United States	85,135.29	43,332.15	66,258.15	194,725.5
		C1039	Continued Ontogeny	South Felton	SD	United States		42,167.19		42,167.1
		C1025	BetterShop	Adrianfurt	1L	United States	+7	65,569.78	23,274.03	88,843.8
		C1018	BalancedGrowth	South Oral	OR.	United States	20,323.74	22,706.33	43,934.21	86,964.2
		C1138	The Genuine	Framichester	ME	United States	105,895.28	145,110.55	82,849.91	334,855.7
		C1098	Professional Increment Co	North Justineland	AZ	United States	63,147.61	23,784.79	82,843.71	169,776.1
		C1106	Sale Trust	Brannonmouth	MT	United States	21,265.84	45,296.02		66,561.8
		C1102	Retail Round Up	Robinland	AR	United States	STATE OF THE PARTY	47,325.00	83,415.03	130,740.0
		C1105	Rift Energy	Emmieberg	WY	United States	21,048.30	47,816.32	55,133.90	123,998.5
		C1095	Physical Electorics Wholesale	West Obie	IL	United States	21,265.49	23,547.29	82,843.69	127,656.4
						Antone Hayes Subtotal	568,883.21	702,278.16	837,595.82	2,108,757.1
r .	Armando Taylor									
		C1012	Ample Mus Supply Company	Corabury	MS	United States	59,042.95	88	50,157.26	109,200.2
		C1086	Ofive Digital	North Orlo	MI	United States	117,887.74	151,661.84	150,974.28	420,523.8
		C1029	Blue Acqua Enterprise	Lake lodyton	qc	Canada	78,723.74	21,727.89	50,157.06	150,608.7
		C1072	Happy Wholeszle	Connorland	MD	United States	19,681.12	108,639.29	50,409.13	178,729.5
		C1082	Lower Virago Place	South Wilfridfort	KY	United States	19,681.09	43,455.05	75,613.01	138,749.1
		C1040	Cornverge Exports	Kulasmouth	SK	Canada	19,484.03	65,183.17	100,818.16	185,485.3
						Armando Taylor Subtotal	314,500.67	390,667.25	478,128.90	1,183,296.8
(Carly Nichols									
		C1126	Swampy Barnes Group	Thompsonfurt	VI	United States	14,249.79	33,479.69	¥8	47,729.4
		C1100	Refresh Resources	Bretburgh	ON	Canada	28,052.82	9,179,96	(101.41)	37,131.3
		C1119	Supplies Cube	Lake Lexusfort	TN	United States	41,549.61	2000	9,827.93	51,377.5
		C1129	Tarnet	Lake Ernestinaport	11.	United States	27,749.87	33,119.64	19,331.84	80,201.3
		C1139	The Grocersale Company	New Edythshire	ON	Canada	52,499.50	11.399.87	10,583.81	74.483.1
		C1046	Doothe Digital	Wast Massico	NV	Holtad States	14 549 10	10,022.31	10 592 76	26.055.1

QUARTERLY SALES BY SALESPERSON

CATEGORY: SALES

DESCRIPTION: Shows each salesperson that had sales in the date range the user specifies along with all customers associated with each salesperson during the date range. The user is shown quarters going across columns along with the sales for each customer for each quarter in the body of the report.

Sales by Salesperson Summary For the Month Ended March 31, 2021 Lauren Horton C1060 First Service Supply Lake Hilma wv United States 0.00 C1031 Port Lynn NH United States 48,500.32 Brave C1015 Armored Amiga Kilbackside SK Canada 15,670,09 67,372.12 C1026 Big Zone North Ahmadburgh 1D United States C1059 Fierce Armor Leonelmouth Canada 16,488.11 C1063 United States 13.631.47 Fred Meyer North Meagan CO C1056 Express Quality Supply Melynaport NY United States 13,630.59 C1065 Galaxy Mobiles 10.128.62 West Jabari SK Canada C1013 Anderson Processing Lake Frederik United States 20,256.95 NE 34.102.41 C1008 AllMarket South Shayleetown United States C1116 Steady Ontogenesis Pro Jimmieland QC 13,630.86 C1118 Super Stuff Untonland United States (100.38) Lauren Horton Total 253,311,16 Lenny Reid 8,622,71 C1032 **Bulk Bounty** Fnidbury ac Canada 17,837,42 C1062 Foremost Global Supply Emardhaven United States C1070 Gradual Ontogenesis Spot North Felixmouth SC United States 8,359.10 5.098.27 C1049 District Wholesale Company Lake Susanna 10.041.28 C1146 The Zone Boscomouth MO United States 15,134,52 C1094 PersonalGrowth Guyfort United States 15.371.93 C1107 Secondary South Markmouth ON Canada C1110 Sellafarm Exports South Emilytown United States 2,982.30 3.044.37

SALES BY SALESPERSON SUMMARY

CATEGORY: SALES

DESCRIPTION: Shows each salesperson that had sales in the date range the user specifies along with all customers associated with each salesperson during the date range. The user is shown details for each customer along with sales for the period in the body of the report.

Item Sales Comparison For the Period of 2021 vs. 2020 Edifier - R1280DB Powered Blue Bookshelf Speakers 160,492.33 (64,580.62) 11002 -29% Bluetooth Accessories 11003 Edifier - R1700BT Bluetooth Bluetooth Accessories Bookshelf Speakers 968,093.03 1.044,296.82 76,203.79 11004 Edifier - R1700BT Bluetooth Bluetooth Accessories Bookshelf Speakers 1.031.691.24 1.113.067.21 81,375.97 11005 if ive - Rivetooth Bookshelf So. Bluetooth Accessories Bookshelf Speakers 815,959.85 1,077,823.54 261,863.69 32% 11006 MartinLogan - Motion 5-1/4" Sp Bluetooth Accessories **Bookshelf Speakers** 1,108,572.78 1,139,744.57 31,171.79 3% 11007 Bowers & Wilkins - 700 Series Bluetooth Accessories Bookshelf Speakers 19,168.81 18,868.65 (300.17)-2% 11008 Polk Audio - Legend L200 Bluetooth Accessories Bookshelf Speakers 91,746.85 65,393.63 (26,353.22) -29% Polk Audio - Legend L100 Bluetooth Accessories 230,682.21 200,891.21 (29,791.00) -13% 11010 Polk Audio - Legend L300 Bluetooth Accessories **Bookshelf Speakers** 373,670.65 262,293.54 (111,377.11) -30% -30% 11011 Klipsch Reference R-18M Bluetooth Accessories Bookshelf Speakers 389,092.22 274,009.86 (115,082,36) 11014 KICKER - CS Series 5-1/4" 2-Wa 163.687.92 187.590.50 23.902.58 15% Car Electronics Car Audio 11017 Viper - 1 Way Security System Car Electronics Car Security 706 307 77 790 150 96 83,843.73 12% 11018 Compustar - 1-Way Security Sys Car Electronics Car Security 253,764.66 354.294.62 100,529.97 40% 11019 Viper - Powersports 1-Way Secu Car Electronics Car Security 672,985.37 810,410.71 137,425.34 20% Stinger Mobile Security System Car Electronics Car Security 229,044.09 22,792.27 10% Uniden - R3 DSP Long Range Rad 26,176.23 54% 11022 Apple - iPhone 13 Pro Max 5G Cell Phones & Accessories Cell Phones 48,639.56 75,008.50 26,369.04 6,349.44 7% 11023 Aguapac 35 Small Stormproof Ca Cell Phones & Accessories 94,958.15 101,307.59 Phone Cases 66% 11024 OtterBox Symmetry Smartphone C Cell Phones & Accessories Phone Cases 76,787,42 127,217,33 50,429,91 11025 OtterBox Symmetry Smartphone C Cell Phones & Accessories Phone Cases 121 445 22 120 209 65 (1.235.57) -1% 11026 Moment iPhone SE 2 Thin Photo Cell Phones & Accessories Phone Cases 107 482 85 122,802.15 15.319.30 14% 11027 AT&T - SIM Kit Cell Phones & Accessories Sim Cards & Prepaid Minutes 108,155.04 136,872.44 28,717.40 27% 11028 Mint Mobile - Prepaid SIM Card Cell Phones & Accessories Sim Cards & Prepaid Minutes 181,394.14 182,753.50 1,359.36 Mint Mobile - Prepaid SIM Card Cell Phones & Accessories 5im Cards & Prepaid Minutes 119,406.13 127,487.89 8,081.76 11030 Ultra Mobile - Prepaid SIM Car Cell Phones & Accessories Sim Cards & Prepaid Minutes 143,508.52 176,763.40 33,254.88 23% 11031 Razer - Basilisk Ultimate Wire Computers & Accessories Computer Accessories 407,684.17 414,401.52 6,717.35 2% 11032 Microsoft - Comfort Desktop 50 Computers & Accessories Computer Accessories 241.545.75 217,768,71 (23,777.04) -10% 11033 CyberPowerPC Gamer Xtreme Gami Computers & Accessories Desktop Computers 141,343.00 114,499.93 (26,843.07) -19%

ITEM SALES COMPARISON

CATEGORY: SALES

DESCRIPTION: Shows all items sold in the year range that the user specifies, along with each year listed out in columns. The user is also shown the year-over-year change for both amount and percent.



INVENTORY

These 6 reports cover the essential information and insight you need to efficiently manage your inventory levels, wherever you have stock.

Inventory Valuation by Item
Category

Inventory Valuation by Location

Inventory Valuation Summary

Inventory Quantity on Hand by Item Category

Inventory Quantity on Hand by Location

Item Quantity on Hand Summary

Inventory Valuation by Item Category For the Period Ended December 31, 2021 Item Category Audio & Theater 11115 Definitive Technology - BP-902 Audio & Theater (41.816.97) Audio & Theater Total (41,816.97) (281.30) (42,098.27) Bluetooth Acressories Edifier - R1700BT Bluetooth Bookshelf Speakers 526,492.78 (76,026.76) 450,466.02 11004 Bluetooth Accessories 458,430.36 394,058.82 MartinLogan - Motion 5-1/4" Sp Bluetooth Accessories Live - Bluetgoth Bookshelf Sp 11005 Bluetooth Accessories Bookshelf Speakers 578.850.72 (65,876,93) 512,973,79 11003 Edifier - R1700BT Bluetooth Bluetooth Accessories Bookshelf Speakers 512 104 68 (55,774.81) 456,329,87 11009 Polk Audio - Legend L100 **Bluetooth Accessories** Bookshelf Speakers 252,476.98 (10,185.23) 242,291.74 Edifier - R12800B Powered Blue Bookshelf Speakers 211,750.08 220,399.26 (8,649.18) 11007 Bowers & Wilkins - 700 Series Bluetooth Accessories Bookshelf Speaken 14,651.72 (1,589.19) 13,062,54 11008 Polk Audio - Legend L200 Bluetooth Accessories Bookshelf Speakers 57.854.39 (2.933.09) 54,971.29 Clipsch Reference R-18M Bookshelf Speakers 277,977.91 269,737.48 11011 Bluetooth Accessories (8,240.43) Klipsch Reference Premiere RP Bookshelf Speakers 125,300.39 (19,019.95) 105,280.45 Klipsch Reference R-14M Bluetooth Accessories Bookshelf Speaker 117,995.47 (26,163.32) 91,832.15 11737 Yamaha NS-6490 Bookshelf Speak Bluetooth Accessories Bookshelf Speakers 48.199.57 (11.071.34) 37,178,33 (11,356.04) 44,513.74 11238 Kanto YU4 Powered Speakers Bluetooth Accessories Bookshelf Speakers 55,869.78 Polk Audio LSiM703 Speakers Bluetooth Accessories Bookshelf Speakers 95,064.17 (12,339.70) 82,724.47 11233 Jamo S 801 Bookshelf Speakers Bluetooth Accessories Bookshelf Speakers 34.166.65 14 464 477 29.702.18 11239 Klipsch Reference Premiere RP-Bluetooth Accessories Bookshelf Speakers 111.845.57 (21,630.36) 90.215.21 Triangle HiFi Genese Trio 107,170.35 11236 Bluetooth Accessories Bookshelf Speakers (18,781.32) 88,389.03 Jamo 5 803 Dolby Atmos 83,488.15 72,216.68 11261 JBL - GO3 Portable Waterproof Bluetooth Accessories Portable Speakers 72.400.21 (2,339.37) 70.060.84 97,687.04 11274 Bose - SoundLink Micro Portabl Bluetooth Accessories Portable Speakers 99,204.41 (1,517,37) Sony - EXTRA BASS Compact Blue 76,147.41 75,781.15 11281 Bluetooth Accessories Portable Speakers (366.26) JBL - Flip 5 Portable Bluetoot 112,856.51 112,775.39 11264 Samsung HW A650 3.1ch Sound Bluetooth Accessories Soundbar Speakers 62,260.60 (2,314.28)59.946.32 305,736.96 Polk Audio - Legend L300 Bluetooth Accessories Bookshelf Speakers 306,038.44 (301.47) Portable Speakers 103,136.23 (3,482.21) 99,654.02 Altec Lansing - SoundRover Wir Bluetooth Accessories

INVENTORY VALUATION BY ITEM CATEGORY

CATEGORY: INVENTORY

DESCRIPTION: Shows all item categories along with the items associated with each item category. The user is shown the quantity on hand, ending value, and average unit cost for each item.

or the Period Ended December 31, 2021	COSMOS						
					D.	ATA TECHN	OLOGIES
ocation	Item No	Description	Item Category	Product Group	Beginning Value N	et Change Endi	ng Value
orthwest Warehouse							
	11004	Edifier - R1700BT Bluetooth	Bluetooth Accessories	Bookshelf Speakers	526,492.78	(76,026.76)	450,466.02
	11047	Apple 32GB iPod Touch	Personal Electronics	Music Players	192,104.54	(14,697.42)	177,407.11
	11048	Oakcastle 8GB MP3 Player	Personal Electronics	Music Players	92,063.94	(7,143.28)	84,920.63
	1035	CyberPowerPC Gamer Supreme Gam	Computers & Accessories	Desktop Computers	76,466.49	(4,894.85)	71,571.64
	11036	Apple BTO Mac Mini	Computers & Accessories	Desktop Computers	66,176.94	(4,587.04)	61,589.91
	11089	Samsung CF398 27* Full HD Curv	Computers & Accessories	Computer Monitors	74,660.45	(5,215.11)	69,445.34
	11006	MartinLogan - Motion S-1/4" Sp	Bluetooth Accessories	Bookshelf Speakers	458,430.36	(64,371.54)	394,058.82
	11085	Apple Mac Pro	Computers & Accessories	Desktop Computers	35,197.55	(2,841.78)	32,355.77
	11050	Surfans F20 HiFi MP3 Player wi	Personal Electronics	Music Players	103,657.79	(4,755.40)	98,902.39
	1087	LG 27QP88D-B2 27" 16:9	Computers & Accessories	Computer Monitors	75,896.94	(3,520.39)	72,376.55
	1005	iLive - Bluetooth Bookshelf Sp	Bluetouth Accessories	Bookshelf Speakers	578,850.72	(65,876.93)	512,973.79
	11003	Edifier - R1700BT Bluetooth	Bluetooth Accessories	Bookshelf Speakers	512,104.68	(55,774.81)	456,329.83
	11041	Sony MDR-7506 Professional	Personal Electronics	Personal Headphones	92,015.65	(5,417.90)	86,597.74
	11039	Audio-Technica ATH-M20x	Personal Electronics	Personal Headphones	88,272.86	(3,963.71)	84,309.15
	1032	Microsoft - Comfort Desktop 50	Computers & Accessories	Computer Accessories	132,893.17	(10,829.9G)	122,063.20
	11049	TIMMKOO MP3 Player with Blueto	Personal Electronics	Music Players	72,935.95	(6,124.95)	66,811.00
	11031	Razer - Basilisk Ultimate Wire	Computers & Accessories	Computer Accessories	223,267.97	(21,675.43)	201,592.54
	11009	Polk Audio - Legend L100	Bluetooth Accessories	Bookshelf Speakers	252,476.98	(10,185.23)	242,291.74
	11051	Minolla MN53Z 16MP	Personal Electronics	Personal Cameras	245,416.00	(7,260.36)	238,155.65
	11002	Edifier R1280DB Powered Blue	Bluetooth Accessories	Bookshelf Speakers	220,399.26	(8,649.18)	211,750.08
	11037	LG 27UK500-B 27" 4K	Computers & Accessories	Computer Monitors	82,081.06	(3,645.96)	78,435.10
	11007	Bowers & Wilkins - 700 Series	Bluetooth Accessories	Bookshelf Speakers	14,651.72	(1,589.19)	13,062.54
	11055	Sony Alpha a7R IV Mirrorless	Personal Electronics	Personal Cameras	194,884.45	(12,359.51)	182,524.94
	11034	iBUYPOWER Trace5MR 1003Ti Gami	Computers & Accessories	Desktop Computers	121,889.03	(7,875.79)	114,013.24
	11053	Sony Alpha 1 Mirrorless Digita	Personal Electronics	Personal Cameras	131,329.76	(1,945.26)	129,384.50
	11045	Swellpro SplashDrone 4	Personal Electronics	Drones	143,819.34	(4,415.16)	139,404.18
	11038	Focal Elegia Circumaural Close	Personal Electronics	Personal Headphones	54,148.43	(2,836.41)	51,312.02

INVENTORY VALUATION BY LOCATION

CATEGORY: INVENTORY

DESCRIPTION: Shows all inventory locations along with the items associated with each location. The user is shown the quantity on hand, ending value, and average unit cost for each item.

11045

11038

Swellpro SplashDrone 4

Focal Elegia Circumaural Close

Inventory Valuation Summary For the Period Ended December 31, 2021 11004 Edifier - R1700RT Bluetooth Bluetnoth Accessorie Bookshelf Speakers 526 492 78 (76,026,76) 450 466 02 11047 Apple 32GB iPod Touch Personal Electronics Music Players 192,104.54 (14,697.42) 177,407.11 11048 Oakcastle 8GB MP3 Player Personal Electronics Music Players 92,063,94 (7,143.28) 84,920.67 Computers & Accessories CyberPowerPC Gamer Supreme Gam 76,466.49 (4,894.85) 71,571.64 **Desktop Computers** 66,176.94 (4,587.04) Apple BTO Mac Mini Computers & Accessories **Desktop Computers** 61,589.91 Samsung CF398 27" Full HD Curv Computers & Accessories Computer Monitors 74,660.45 (5,215.11) 69,445.34 11006 Bookshelf Speakers 458,430.36 (64,371.54) 394,058.82 MartinLogan - Motion 5-1/4" Sp Bluetooth Accessories 32,355.77 11085 35.197.55 (2.841.78) Apple Mac Pro Computers & Accessories Desktop Computers 11050 Surfans F20 HiFi MP2 Player wi Personal Electronics Music Players 103.657.79 (4.755,40) 98.902.39 11087 LG 27QP88D-82 27" 16:9 Computers & Accessories Computer Monitors 75,896,94 (3,520,39) 72 376 55 11005 iLive - Bluetooth Bookshelf Sp Bluetooth Accessories Bookshelf Speakers 578.850.72 (65,876.93) 512,973.79 11003 Edifier - R1700BT Bluetooth Bluetooth Accessories **Bookshelf Speakers** 512,104.68 (55,774.81) 456,329.87 Sony MDR-7506 Professional Personal Electronics Personal Headphones 92,015.65 (5,417.90) 86,597.74 11039 Audio-Technica ATH-M20x 88,272.86 (3,963.71) 84,309.15 Personal Electronics 11032 Microsoft - Comfort Desktop 50 Computers & Accessories Computer Accessories 132,893.17 (10,829.96) 122,063.20 11049 TIMMKOO MP3 Player with Blueto Personal Electronics 72,935.95 (6,124.95) 66,811.00 Music Players 223,267.97 (21,675.43) 201,592.54 11031 Razer - Basilisk Ultimate Wire Computers & Accessories Computer Accessories 11009 Polk Audio - Legend | 100 Bookshelf Speakers 252 476.98 (10 185.23) 242 291.74 Bluetooth Accessories 11051 Minolta MN53Z 16MP Personal Electronics Personal Cameras 245.416.00 (7.260.36) 238.155.65 11002 Edifier - R1280DR Powered Blue Rivetooth Accessories Rookshelf Speakers 220,399.26 (8.649.18) 211 750.08 11037 LG 27UK500-B 27" 4K Computers & Accessories Computer Monitors 82,081.06 (3,645.96) 78,435.10 11007 Bowers & Wilkins - 700 Series Bluetooth Accessories **Bookshelf Speakers** 14,651.72 (1,589.19) 13,062.54 11055 Sony Alpha a7R IV Mirrorless Personal Electronics 194,884.45 (12,359.51) 182,524.94 iBUYPOWER Trace5MR 1003Ti Gami Computers & Accessories **Desktop Computers** 121,889.03 (7,875.79) 114,013.24 11053 Sony Alpha 1 Mirrorless Digita Personal Electronics Personal Cameras 131,329.76 (1,945.26) 129,384.50

Personal Electronics

Personal Electronics

Personal Headphones

143.819.34

54,148.43

(4.415.16)

(2,835.41)

139,404.18

51,312.02

INVENTORY VALUATION SUMMARY

CATEGORY: INVENTORY

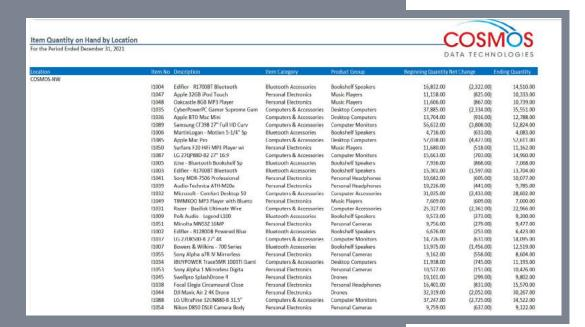
DESCRIPTION: Shows all items in Business Central. The user is shown the quantity on hand, ending value, and average unit cost for each item.

tem Quantity on Hand by Item Categ or the Period Ended December 31, 2021	ory		C	COSMOS DATA TECHNOLOGIES				
tem Category	Inner M.	Description	Item Category	Product Group	Beginning Quantity Ne	Chamin Said	ing Quantity	
udio & Theater	Heli M	Description	item category	Product Group	Deginning Quantity Inc	College Bio	rig quantity	
and a model	11115	Definitive Technology - BP-902	Audio & Theater	Home Theater	*	~	-	
luetooth Accessories								
100001111100001110	11001	Edifier - R2000DB Powered Blue	Bluetooth Accessories	Bookshelf Speakers	1,650.00		1,650	
	11002	Edifier R1280D8 Powered Blue	Bluetooth Accessories	Bookshelf Speakers	5,987.00	(253,00)	5,734.	
	11003	Edifier - R1700RT Bluetooth	Bluetooth Accessories	Bookshelf Speakers	10,658.00	(1,597.00)	9.061	
	11004	Edifier - R1700BT Bluetooth	Bluetooth Accessories	Bookshelf Speakers	14.021.00	(2,322.00)	11.699	
	11005	ilive - Hluetnoth Bookshelf Sp.	Bluetooth Accessories	Bookshelf Speakers	5,502.00	(868.00)	4,634	
	11006	MartinLogan - Motion 5-1/4" Sp	Bluetooth Accessories	Bookshelf Speakers	3.842.00	(633.00)	3,209	
	11007	Bowers & Wilkins - 700 Series	Bluetooth Accessories	Bookshelf Speakers	13,269.00	(1,456.00)	11,81	
	11008	Polk Audio - Legend L200	Bluetooth Accessories	Bookshelf Speakers	12,136.00	(645.00)	11,49	
	11009	Polk Audio - Legend I 100	Bluetooth Accessories	Bookshelf Speakers	8,989.00	(373.00)	8.61	
	11010	Polk Audio - Legend L300	Bluetooth Accessories	Bookshelf Speakers	5,809.00	(7.00)	5,80	
	11011	Klipsch Reference R-18M	Bluetooth Accessories	Bookshelf Speakers	4,357,00	(199.00)	4.15	
	11231	Klipsch Reference R-14M	Bluetooth Accessories	Bookshell Speakers	10,765,00	(2,687.00)	8.07	
	11232	Klipsch Reference Premiere RP-	Bluetooth Accessories	Bookshelf Speakers	8,388.00	(1,495,00)	6,89	
	11233	Jamo S 801 Bookshelf Speakers	Bluetooth Accessories	Bookshelf Speakers	25,585.00	(4,636.00)	20,94	
	11234	Polk Audio LSiM703 Speakers	Bluetooth Accessories	Bookshelf Speakers	10,331.00	(1,729.00)	8,60	
	11235	Jamo S 803 Dolby Atmos	Bluetooth Accessories	Bookshelf Speakers	10,946.00	(2,018.00)	8,92	
	11236	Triangle HiFi Genese Trio	Bluetooth Accessories	Bookshelf Speakers	11,316.00	(2,372.00)	8,94	
	11237	Yamaha NS 6490 Bookshelf Speak	Bluotooth Accessories	Bookshelf Speakers	9,927.00	(2,799.00)	7,12	
	11238	Kanto YU4 Powered Speakers	Bluetooth Accessories	Bookshelf Speakers	11,927.00	(2,884.00)	9,04	
	11239	Klipsch Reference Premiere RP-	Bluetooth Accessories	Bookshelf Speakers	11,132.00	(2,292.00)	8,84	
	11257	Bose - SoundLink Flex Portable	Bluetooth Accessories	Portable Speakers	15,679.00	(193.00)	15,48	
	11258	Bose - SoundLink Portable Blue	Bluetooth Accessories	Portable Speakers	16.559.00	4.000	16,55	
	11259	JBL - CHARGES Portable Waterpr	Bluetooth Accessories	Portable Speakers	17,903.00	(288.00)	17,61	
	11260	LG - XBOOM Go Portable Bluetoo	Bluetooth Accessories	Portable Speakers	15,407.00	(48.00)	15,39	
	11261	JBL - GO3 Portable Waterproof	Bluetooth Accessories	Portable Speakers	15,812.00	(263.00)	15,549	
	11262	1G - 3.1-Channel 470W Soundbar	Bluetooth Amessories	Soundbar Speakers	17,316.00	-	17,316	

INVENTORY QUANTITY ON HAND BY ITEM CATEGORY

CATEGORY: INVENTORY

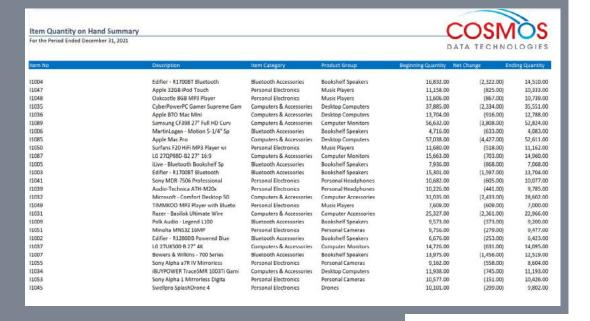
DESCRIPTION: Shows all item categories along with the items associated with each item category. The user is shown the beginning quantity, net change, and ending quantity for each item based on the date range the user specifies for the report.



INVENTORY QUANTITY ON HAND BY LOCATION

CATEGORY: INVENTORY

DESCRIPTION: Shows all inventory locations along with the items associated with each location. The user is shown the beginning quantity, net change, and ending quantity for each item based on the date range the user specifies for the report.



ITEM QUANTITY ON HAND SUMMARY

CATEGORY: INVENTORY

DESCRIPTION: Shows all items in Business Central. The user is shown the beginning quantity, net change, and ending quantity for each item based on the date range the user specifies for the report.

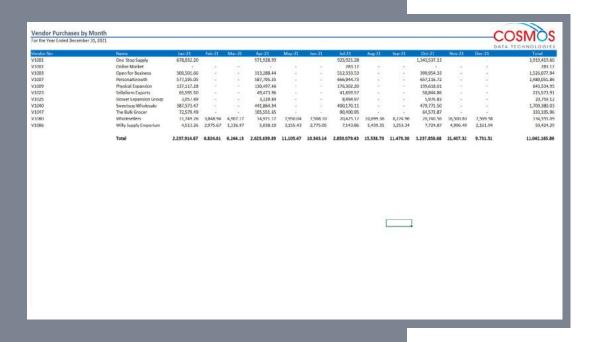


PURCHASING

These 2 purchasing reports help you track your monthly and annual vendor purchases, so you can identify trends and find ways to refine your purchasing and procurement.

Vendor Purchases by Month

Vendor Purchases by Year



***************************************	- I announce									TECHNOLOGIE
nder No	Name	City		Country	2018	2018	2020	2021	2022	lotal
001	One-Stop Supply	Hilpertside	AK	United States	5,200,068.63	11,933,156.14	2,798,040.88	3,919,419.60	5,257,183.46	29,107,868.
002	Online Market	Norriston	OK	United States	707.81	74,863.75	377.50	283.12	1,728.09	77,960
003	Open for Business	Wolffborough	MO	United States	2,389,223.52	3,988,926.15	1,052,943.76	1,526,077.94	2,097,342.44	11,054,513.
004	Outfitters Distribution	North Helgamouth	NJ	United States		343,312.57				343,312.
007		Uptonland	AR	United States	3,136,497.27	4,873,244.65	1,724,984.23	2,489,051.86	2,961,670.56	15,185,448.
009	Physical Expansion	New Jaeden	IN	United States	991,416.89	1,351,969.81	549,229.06	613,534.95	704,176.17	4,240,326.
023	Sellafarm Exports	Port Anissatown	ND	United States	349,103.92	447,937.12	284,806.82	215,573.91	321,271.03	1,618,692.
125		Terryview	PA	United States	60,096.44	128,071.95	44,935.04	20,759.12	42,094.47	295,957.
40		Lake Kathleen	IL	United States	2,298,040.53	3,225,226.01	1,278,952.64	1,709,380.03	2,178,288.74	10,689,887
47	The Bulk Grocer	East Zoiechester	NM	United States	252,475.92	709,659.57	229,214.73	333,105.96	380,585.65	1,905,041
80	Wholesellers	Morrisborough	FL	United States	226,364.59	-	54,676.43	134,555.09	268,366.56	683,962
86	Willy Supply Emporium	Lake Giannimouth	UT	United States	67,368.27	20	21,911.46	50,424.29	113,465.48	253,169
	Total				14,971,363.78	27,076,367.71	8,040,072.54	11,042,165.86	14,326,172.65	75,456,142

VENDOR PURCHASES BY MONTH

CATEGORY: PURCHASING

DESCRIPTION: Shows all vendors that have had purchases for the year that the user selects, along with months going across columns. The user is shown the total purchases for each vendor for each month in the body of the report.

VENDOR PURCHASES BY YEAR

CATEGORY: PURCHASING

DESCRIPTION: Shows all vendors that have had purchases for the year range that the user selects, along with years going across columns. The user is shown the total purchases for each vendor for each year in the body of the report.



ABOUT COSMOS DATA TECHNOLOGIES

Cosmos Data Technologies is a true cloud reporting and analytics solution for Business Central designed with users in mind. As your one-stop reporting shop, Cosmos is:

- Intuitive and easy-to-use
- · A single, unified platform to manage data, reports, and dashboards
- Limitless, simultaneous reporting
- Built in the Microsoft Azure cloud
- Seamlessly integrated within your existing Microsoft environment

Get reporting that goes beyond what is currently offered by other third-party providers with the Cosmos of all solutions — an orderly, harmonious systematic universe where all your Business Central data is stored, managed, and delivered.

Learn more at www.cosmosdatatech.com







www.cosmosdatatech.com